UERP16D

Ultra fast Plastic Power Rectifiers

VOLTAGE: 200V CURRENT:16.0A



FEATURE

- Plastic package has Underwriters Laboratories Flammability Classification 94V-0
- Ideally suited for use in very high frequency switching power supplies, inverters and as free wheeling diodes
- Ultra fast recovery time for high efficiency
- Excellent high temperature switching
- Glass passivated junction
- •High voltage and high reliability
- High speed switching
- Low forward voltage

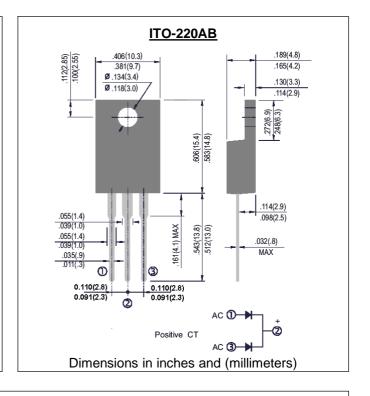
MECHANICAL DATA

Case: JEDEC ITO-220AB molded plastic body over passivated chip

Terminals: Plated Insert leads, solderable per

MIL-STD-750, Method 2026

Mounting Position: Any



MAXIMUM RATINGS AND ELECTRICAL CHARACTERISTICS

(single-phase, half-wave, 60HZ, resistive or inductive load rating at 25°C, unless otherwise stated)

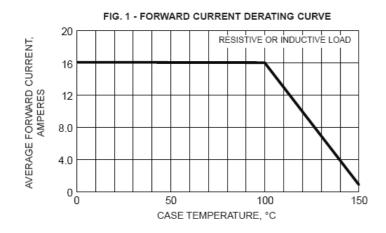
	SYMBOL	UERP16D	units
Maximum Recurrent Peak Reverse Voltage	Vrrm	200	V
Maximum RMS Voltage	Vrms	140	V
Maximum DC blocking Voltage	Vdc	200	V
Maximum Average Forward Rectified at Tc =100°C	If(av)	16.0	Α
Peak Forward Surge Current 8.3ms single half sine-wave superimposed on rated load	Ifsm	200	Α
Maximum Forward Voltage at rated Forward Current at 8A per leg	Vf	0.95	V
Maximum Reverse Recovery Time (Note 1)	Trr	35	nS
Typical thermal resistance junction to case	Rth(jc)	5.0	€/W
Maximum DC Reverse Current Ta =25°C	lr	10	μΑ
at rated DC blocking voltage Ta =125°C		500	μ A
Storage and Operating Temperature Range	Tstg, Tj	-55 to +150	°C

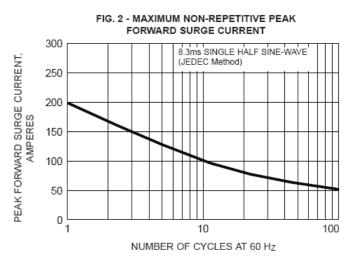
Note:

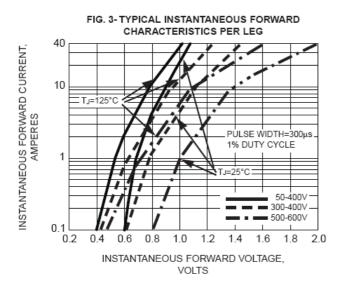
1. Reverse Recovery Condition If =0.5A, Ir =1.0A, Irr =0.25A

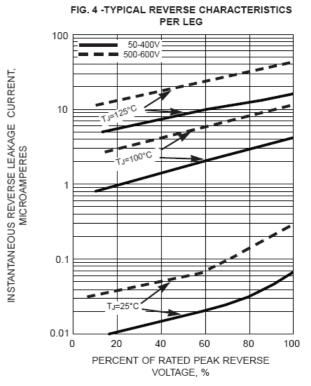
Rev.1 www.gulfsemi.com

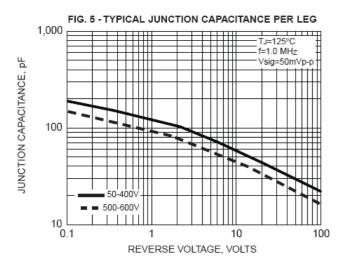
RATINGS AND CHARACTERISTIC CURVES UERP16D











Rev.1 www.gulfsemi.com